Features/Benefits

- Multi-pole and multi-position
- Positive detent
- Panel and PCB mounting
- Enclosed
- RoHS Compliant

Typical Applications

- Ceiling fans
- Industrial equipment
- Portable tools



Specifications

CONTACT RATING: Q contact material: 5 AMPS @ 125 V AC; 2.5 AMPS @ 250 V AC; 0.5 AMP @ 125 V DC; 1/8 HP @ 125 and 250 VAC (UL/CSA).

See page L-36 for additional ratings.

ELECTRICAL LIFE: 10,000 make-and-break cycles at full load. CONTACT RESISTANCE: Below 10 m Ω typ. initial @ 2-4 V DC, 100 mA, for both silver and gold plated contacts.

INSULATION RESISTANCE: $10^9~\Omega$ min.

DIELECTRIC STRENGTH: 1,000 Vrms min. @ sea level.

INDEXING: 36°-one contact models, 10 position max.; two contact models, 5 position max.

OPERATING & STORAGE TEMPERATURE: -30°C to 95°C

Materials

HOUSING & BUSHING: 6/6 nylon (UL 94V-2).

ACTUATOR: 6/6 nylon (UL 94V-2).

CONTACTS & TERMINALS: Q contact material: Copper, silver plated.

See page K-36 for additional contact materials. CONTACT SPRING: Music wire or stainless steel.

MOUNTING NUT: Steel, zinc plated.

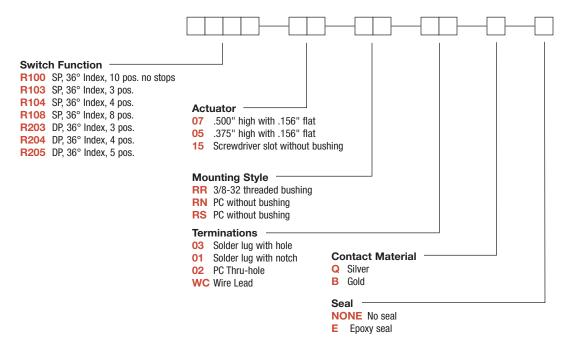
TERMINAL SEAL: Epoxy.

NOTE: Any models supplied with Q or B contact material are RoHS compliant

NOTE: Specifications and materials listed above are for switches with standard options. For information on specific and custom switches, consult Custome Service Center.

Build-A-Switch

To order, simply select desired option from each category and place in the appropriate box. Available options are shown and described on pages K-31 and K-32. For additional options not shown in catalog, consult Customer Service Center.



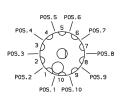






SP MODELS 36° INDEXING						
NO. POLES	MODEL NO.	SWITCH TERMINALS				
SP	R100	10 Position No Stops	All Terminals			
	R103	3 Position	10-1-2-3			
	R104	4 Position	10-1-2-3-4			
	R108	8 Position	10-1-2-3-4-5-6-7-8			

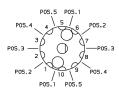
SP MODELS 36° INDEXING SCHEMATIC



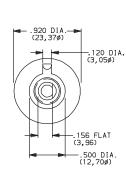
DP MODELS 36° INDEXING						
NO. POLES	MODEL NO.	SWITCH FUNCTION	TERMINALS			
DP	R203	3 Position	10-1-2-3,5-6-7-8			
	R204	4 Position	All Terminals			
	R205	5 Position	All Terminals			

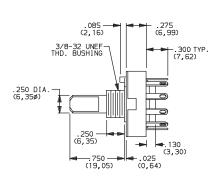
All models $_{\tiny{\scriptsize{0}}}$ ordered with 'Q' contact material.

DP MODELS 36° INDEXING SCHEMATIC



NOTE: Break-before-make contacts. Actuators and contacts are shown in position 1. No common terminal is present. Switching function is provided by movable contacts shorting adjacent pairs of stationary contacts.







TERM. NOS. MOLDED ON HOUSING

Part number show: R10007RR03Q

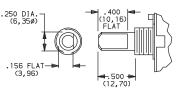
ACTUATOR



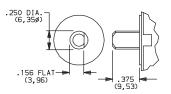
.500" HIGH WITH .156" FLAT

05 .375" HIGH WITH .156" FLAT 15

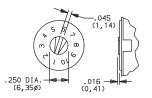
SCREWDRIVER SLOT



Shown with 'RR' mounting style. For mounting styles without bushing, add .250 (6,35) to actuator length.



Shown with 'RN' mounting style.



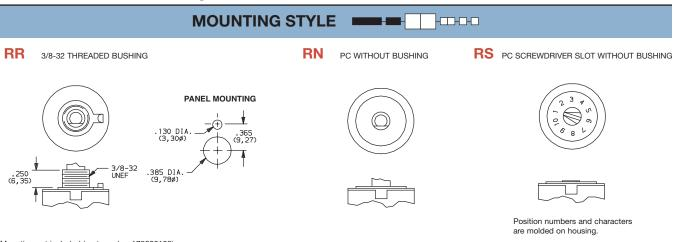
Arrow on actuator marked red (std.). Shown with 'RS' mounting style.



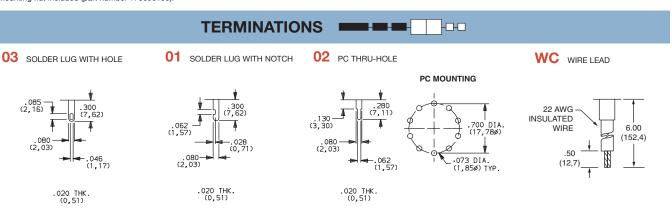
Dimensions are shown: mm Specifications and dimensions subject to change



R Series ROTA-SLIDE® Rotary Switches



Mounting nut included (part number 175000100).



CONTACT MATERIAL

OPTION CODE	CONTACT AND TERMINAL MATERIAL	RATING		
Q	SILVER ²	POWER	5 AMPS @ 125 V AC; 2.5 AMPS @ 250 V AC; 0.5 AMP @ 125 V DC (UL/CSA); 1/8 HP @ 125 and 250 VAC (UL/CSA).	
В	GOLD ¹	LOW LEVEL/DRY CIRCUIT	0.4 VA MAX. @ 20 V AC or DC MAX.	

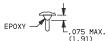
^{*} Note: See Technical Data section of this catalog for RoHS compliant and compatible definition and specifications.

termination options.)

NOTE: Any models supplied with Q, B or G contact material are RoHS compliant.

All models \circ with all options when ordered with 'Q' contact material.









Dimensions are shown: Inch (mm) Specifications and dimensions subject to change



 $^{^1}$ CONTACTS & TERMINALS: Copper, with gold plate over nickel plate. 2 CONTACTS & TERMINALS: Copper, silver plated. (Standard with all